CN3 bending ring load cell



product description

The CN3 is a compression load cell with a bending ring design. It delivers highaccuracy measurements across a wide range of high-capacity models.

It is constructed from stainless steel and is fully welded to ensure complete environmental protection. It has a compact and low-profile design.

Certified to both OIML and NTEP requirements, the CN3 is an ideal choice for trade-approved applications, such as tanks, silos and high-capacity platform scales. ATEX approval ensures that the CN3 is a safe and reliable choice for use in explosive and volatile environments.

The CN3 comes preconfigured and assembled in custom mounting to ensure optimum performance. Alternatively, the load cell is available without the mount.

available options

CN3 pre-assembled in its mount (CN3 Weigh Point)

CN3 load cell only (CN3 sensor only)

applications

Process Automation and Control & Process Weighing.

















key features

Capacities from 0.5t to 50t

All stainless-steel construction

Hermetically sealed to IP68/IP69K

Compact & low-profile design

OIML approval to C3 and C4

NTEP approval to Class III 5,000 and Class III L 10,000

ATEX approval

Electro-polished surface for clean environments

FM approval

accessories

Compatible range of electronics



specifications

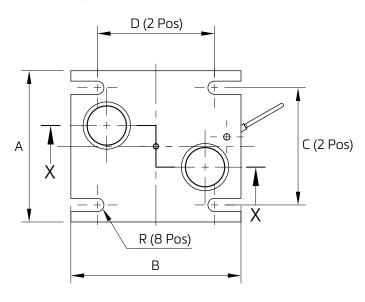
Maximum capacity (E _{max})	t	0.5	1/2/5/10/20/30/50			
Minimum dead load	kg		0			
Accuracy Class	-	C3	C4			
Rated Output	mV/V	2.0 ±	0.1 mV			
Maximum number of load cell intervals	n	3,000	4,000			
Ratio of minimum LC Verification interval (Y = E _{max} / vmin)	-	15,	000			
Ratio of minimum dead load output return (Z = E _{max} /(2*DR))	-	5,100	6,000			
Temperature effect on min. dead load output (TCO)	%RO/10 °C	±0.	0093			
Temperature effect on sensitivity (TC _{r0})	%RO/10 °C	± 0.0100	±0.0080			
Combined error	%RO	± 0.0200	±0.0180			
Non-linearity	%RO	± 0.0166	±0.0125			
Hysteresis	%RO	± 0.0166	±0.0125			
Creep error (30 min)/DR	%RO	± 0.0166	±0.0125			
Input impedance	Ω	1050	±50Ω			
Output impedance	Ω	1020	±60Ω			
Temperature range	°C	-10	+ 40			
Fraction p _{LC}	-	C	0.7			
Safe overload	% of E _{max}	2	00			
Recommended excitation	V AC / DC	10				
Excitation maximum	V AC / DC	15				
Transducer material	-	Stainless steel				
Atmospheric protection	-	Hermetically welded				

product dimensions (pre-assembled in mount) (mm) for the 0.5t, 1t, 2t, 5t & 10t models

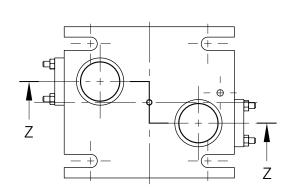
Pre Installation

Final Installation

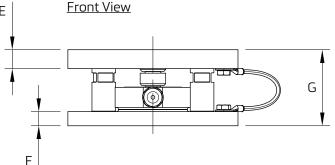
Top-down View



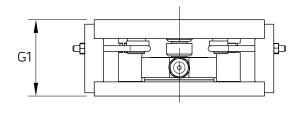
Top-down View

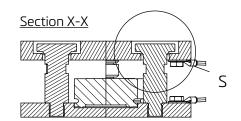


Front View Ε G

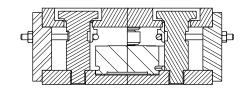


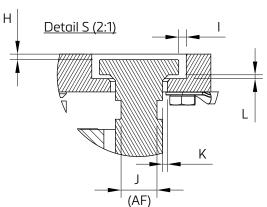
Front View

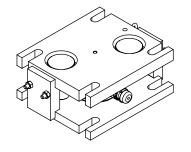




Section Z-Z







Note: The mounted 1t CN3 is illustrated.



product dimensions cont. (for the 0.5t, 1t, 2t, 5t & 10t models)

Capacity (t)	A (mm)	B (mm)	C (mm)	D (mm)	E (mm)	F (mm)	G (mm)
0.5	140.0	120.0	100.0	100.0	15.00	10.0	67.45
1	160.0	180.0	124.0	124.0	20.00	15.0	80.45
2	160.0	180.0	124.0	124.0	20.00	15.0	90.45
5	160.0	180.0	124.0	124.0	20.00	15.0	101.45
10	180.0	200.0	140.0	140.0	30.00	20.0	140.45

Capacity (t)	G1 (mm)	H (mm)	l (mm)	J (mm)	K (mm)	L (mm)	R (mm)
0.5	67.75	1.5	2.5	13.0	1.5	1.5	7.0 (M12)
1	80.75	3.0	4.0	19.0	2.5	2.05	7.0 (M12)
2	90.75	2.5	4.0	19.0	3.0	2.55	7.0 (M12)
5	101.75	2.5	4.0	19.0	3.0	2.55	7.0 (M12)
10	140.75	2.5	5.0	19.0	4.0	3.05	9.0 (M16)

specifications for the mounted sensor

Load cell capacity	t	0.5	1	2	5	10			
Max lift-off force	kg	500	2,000	2,000	2,000	5,000			
Max side-load	kg	300	800	800	800	750			
Plate material	_	stainless steel 304							
Pins material	_	stainless steel 17-4PH							
Additional parts material	_	zinc plated plain carbon steel (mild steel)							

mount features

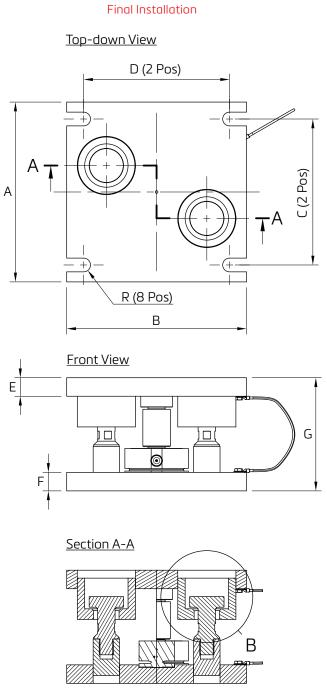
Built-in lift off
Earth strap
Shipping stops
Anti-rotation
Stainless steel construction

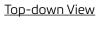
module weights (installed)

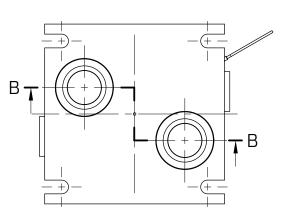
0.5t	4.0 kg
1t	9.0 kg
2t	9.5 kg
5t	10.0 kg
10t	17.0 kg

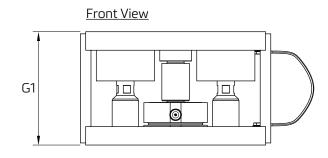
product dimensions (pre-assembled in mount) (mm) for the 20t, 30t & 50t models

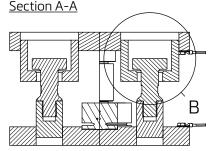
Pre Installation

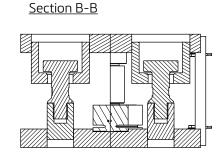


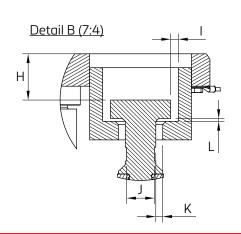


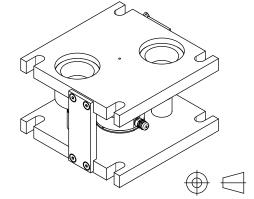












Note: The mounted 20t CN3 is illustrated.

product dimensions cont. (for the 20t, 30t & 50t models)

Capacity (t)	A (mm)	B (mm)	C (mm)	D (mm)	E (mm)	F (mm)	G (mm)
20	340	340	276	276	35	35	213.95
30	340	340	276	276	35	35	226.45
50	370	370	306	306	38	38	254.95

Capacity (t)	G1 (mm)	H (mm)	l (mm)	J (mm)	K (mm)	L (mm)	R (mm)
20	214.25	50	8.5	30	7.5	3.1	M24
30	226.75	50	8.5	30	7.5	3.1	M24
50	255.25	58.5	11	36	10	4.6	M24

specifications for the mounted sensor

Load cell capacity	t	20	30	50				
Max lift-off force	kg	10,000	10,000	10,000				
Max side-load	kg	3,000	3,000	5,000				
Plate material	-	zinc plated plain carbon steel (mild steel)						
Pins material	-	stainless steel 17-4PH						
Additional parts material	-	zinc plated plain carbon steel (mild steel)						

mount features

Anti-rotation

Built-in lift off

Earth strap

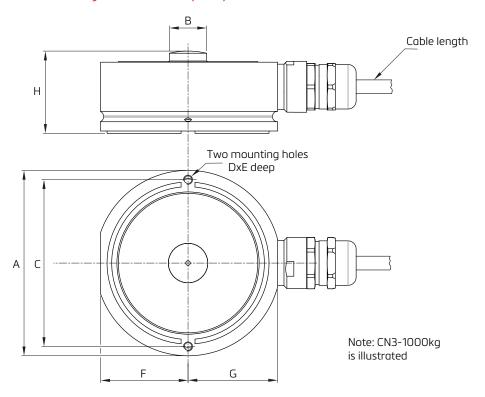
Shipping stops

Plated mild steel construction

module weights (installed)

20t	71.5 kg
30t	72.0 kg
50t	94.5 kg

sensor body dimensions (mm)







Capacity (t)	H (mm)	A (mm)	B (mm)	C (mm)	Thread D	E (mm)	F (mm)	G (mm)	Cable length (m)
0.5	36	60	8	52	M4	3	26.9	28.1	3
1	35.5	80	16	72	M4	4	37.7	38.7	3
2	40.5	80	16	72	M4	4	37.7	38.7	5
5	40.5	80	16	72	M4	4	37.7	38.7	5
10	47.0	95	29	86.5	M5	8	45.4	46.2	5
20	58.5	120	32	112	M5	6.5	59.1	59.1	10
30	66	130	35	112	M5	7.2	64.2	64.2	10
50	73.5	140	42.5	130	M5	7	69.2	69.2	10

wiring

Six individual conductors of 26 AWG tinned copper with drain wire

Insulation: TPM, 0.3mm thickness

Wrapping: Aluminated polyester wrap

Sheath: Material TPM, 0.75mm thickness

Cable length: See dimensions table.

